

- cutting line

-statching line-use 3 strands floss using a small running statch along the line OF a blanket statch to the line



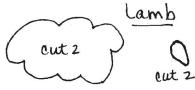
use as a guide only. Cut out of paper not out of fabric.






outr &

straight skitch
3 strands floss
(Tack to back inserveral spots)



(To

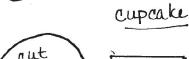
Frenck knot - 4 strands — small vunning statch - 3 strands , 2 straught statches - 4 strands Tack to barrette in several spots.)



Cut 2

butterfly

running stitch
3 strands
(Tack to barrette in several opots)



cut 2 Cut

Assemble cupcake first-then tack to barrette in several opots



Cut 2

birdie

-French Knot 6 strands -Yunning Stitch - 3 strands (Tack to barrette in several spota